## Section 3.1: Introduction to Determinants

Chapter 3 : Determinants

Math 1554 Linear Algebra

# Topics and Objectives

#### **Topics**

We will cover these topics in this section.

- 1. The definition and computation of a determinant
- 2. The determinant of triangular matrices

#### **Objectives**

For the topics covered in this section, students are expected to be able to do the following.

- 1. Compute determinants of  $n \times n$  matrices using a cofactor expansion.
- 2. Apply theorems to compute determinants of matrices that have particular structures.

## A Definition of the Determinant

Suppose A is  $n \times n$  and has elements  $a_{ij}$ .

- 1. If n = 1,  $A = [a_{11}]$ , and has determinant  $\det A = a_{11}$ .
- 2. Inductive case: for n > 1,

$$\det A = a_{11} \det A_{11} - a_{12} \det A_{12} + \dots + (-1)^{1+n} a_{1n} \det A_{1n}$$

where  $A_{ij}$  is the submatrix obtained by eliminating row i and column j of A.

## Example

Compute 
$$\det \begin{bmatrix} a & b \\ c & d \end{bmatrix}$$
 .

Compute 
$$\det \begin{bmatrix} 1 & -5 & 0 \\ 2 & 4 & -1 \\ 0 & 2 & 0 \end{bmatrix} = \begin{vmatrix} 1 & -5 & 0 \\ 2 & 4 & -1 \\ 0 & 2 & 0 \end{vmatrix}.$$

Section 3.1 Slide 5

## Cofactors

Cofactors give us a more convenient notation for determinants.

## Definition: Cofactor

The (i, j) cofactor of an  $n \times n$  matrix A is

$$C_{ij} = (-1)^{i+j} \det A_{ij}$$

The pattern for the negative signs is

$$\begin{pmatrix} + & - & + & - & \dots \\ - & + & - & + & \dots \\ + & - & + & - & \dots \\ - & + & - & + & \dots \\ \vdots & \vdots & \vdots & \vdots & \end{pmatrix}$$

#### Theorem

The determinant of a matrix A can be computed down any row or column of the matrix. For instance, down the  $j^{th}$  column, the determinant is

$$\det A = a_{1j}C_{1j} + a_{2j}C_{2j} + \dots + a_{nj}C_{nj}.$$

This gives us a way to calculate determinants more efficiently.

Compute the determinant of  $\begin{bmatrix} 5 & 4 & 3 & 2 \\ 0 & 1 & 2 & 0 \\ 0 & -1 & 1 & 0 \\ 0 & 1 & 1 & 3 \end{bmatrix}.$ 

## Triangular Matrices

#### Theorem

 $\overline{\mbox{ If }A}$  is a triangular matrix then

$$\det A = a_{11}a_{22}a_{33}\cdots a_{nn}.$$

#### Example 4

Compute the determinant of the matrix. Empty elements are zero.

$$\begin{bmatrix} 2 & 1 & & & & \\ & 2 & 1 & & & \\ & & 2 & 1 & & \\ & & & 2 & 1 & \\ & & & & 2 & 1 \\ & & & & & 2 & 1 \\ & & & & & 2 & 1 \\ & & & & & 2 & 2 \end{bmatrix}$$

# Computational Efficiency

Note that computation of a co-factor expansion for an  $N \times N$  matrix requires roughly N! multiplications.

- A  $10 \times 10$  matrix requires roughly 10! = 3.6 million multiplications
- A  $20 \times 20$  matrix requires  $20! \approx 2.4 \times 10^{18}$  multiplications

Co-factor expansions may not be practical, but determinants are still useful.

- We will explore other methods for computing determinants that are more efficient.
- Determinants are very useful in multivariable calculus for solving certain integration problems.

## Section 3.2 : Properties of the Determinant

Chapter 3: Determinants

Math 1554 Linear Algebra

"A problem isn't finished just because you've found the right answer."
- Yōko Ogawa

We have a method for computing determinants, but without some of the strategies we explore in this section, the algorithm can be very inefficient.

## Topics and Objectives

#### **Topics**

We will cover these topics in this section.

 The relationships between row reductions, the invertibility of a matrix, and determinants.

#### **Objectives**

For the topics covered in this section, students are expected to be able to do the following.

- 1. Apply properties of determinants (related to row reductions, transpose, and matrix products) to compute determinants.
- 2. Use determinants to determine whether a square matrix is invertible.

## **Row Operations**

- ullet We saw how determinants are difficult or impossible to compute with a cofactor expansion for large N.
- Row operations give us a more efficient way to compute determinants.

#### Theorem: Row Operations and the Determinant

Let A be a square matrix.

- 1. If a multiple of a row of A is added to another row to produce B, then  $\det B = \det A$ .
- 2. If two rows are interchanged to produce B, then  $\det B = -\det A$ .
- 3. If one row of A is multiplied by a scalar k to produce B, then  $\det B = k \det A$ .

## Invertibility

Important practical implication: If A is reduced to echelon form, by  $\emph{r}$  interchanges of rows and columns, then

$$|A| = \begin{cases} (-1)^r \times \text{(product of pivots)}, & \text{when } A \text{ is invertible} \\ 0, & \text{when } A \text{ is singular.} \end{cases}$$

#### **Example 2** Compute the determinant

$$\begin{vmatrix} 0 & 1 & 2 & -1 \\ 2 & 5 & -7 & 3 \\ 0 & 3 & 6 & 2 \\ -2 & -5 & 4 & 2 \end{vmatrix}$$

## Properties of the Determinant

For any square matrices A and B, we can show the following.

- 1.  $\det A = \det A^T$ .
- 2. A is invertible if and only if  $\det A \neq 0$ .
- 3.  $\det(AB) = \det A \cdot \det B$ .

# Additional Example (if time permits)

Use a determinant to find all values of  $\lambda$  such that matrix C is not invertible.

$$C = \begin{pmatrix} 5 & 0 & 0 \\ 0 & 0 & 1 \\ 1 & 1 & 0 \end{pmatrix} - \lambda I_3$$

# Additional Example (if time permits)

Determine the value of

$$\det A = \det \left( \begin{pmatrix} 0 & 2 & 0 \\ 1 & 1 & 2 \\ 1 & 1 & 3 \end{pmatrix}^8 \right).$$

## Section 3.3 : Volume, Linear Transformations

Chapter 3 : Determinants

Math 1554 Linear Algebra

## Topics and Objectives

#### **Topics**

We will cover these topics in this section.

 Relationships between area, volume, determinants, and linear transformations.

#### **Objectives**

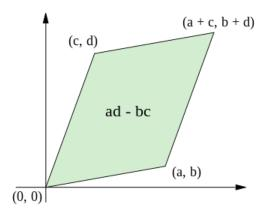
For the topics covered in this section, students are expected to be able to do the following.

 Use determinants to compute the area of a parallelogram, or the volume of a parallelepiped, possibly under a given linear transformation.

Students are not expected to be familiar with Cramer's rule.

## Determinants, Area and Volume

In  $\mathbb{R}^2$ , determinants give us the area of a parallelogram.



area of parallelogram 
$$= \det \begin{pmatrix} a & c \\ b & d \end{pmatrix} = ad - bc.$$

Section 3.3 Slide 22

## Determinants as Area, or Volume

#### Theorem

The volume of the parallelpiped spanned by the columns of an  $n \times n$  matrix A is  $|\det A|$ .

Key Geometric Fact (which works in any dimension). The area of the parallelogram spanned by two vectors  $\vec{a}, \vec{b}$  is equal to the area spanned by  $\vec{a}, c\vec{a} + \vec{b}$ , for any scalar c.

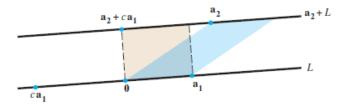


FIGURE 2 Two parallelograms of equal area.

Calculate the area of the parallelogram determined by the points (-2,-2),(0,3),(4,-1),(6,4)

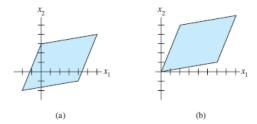


FIGURE 5 Translating a parallelogram does not change its area.

## Linear Transformations

# Theorem If $T_A:\mathbb{R}^n\mapsto\mathbb{R}^n$ , and S is some parallelogram in $\mathbb{R}^n$ , then $\operatorname{volume}\left(T_A(S)\right)=\left|\det(A)\right|\cdot\operatorname{volume}(S)$

An example that applies this theorem is given in this week's worksheets.

# Section 4.9 : Applications to Markov Chains

Chapter 4 : Vector Spaces

Math 1554 Linear Algebra

## Topics and Objectives

#### **Topics**

We will cover these topics in this section.

- 1. Markov chains
- 2. Steady-state vectors
- 3. Convergence

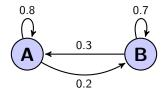
## **Objectives**

For the topics covered in this section, students are expected to be able to do the following.

- 1. Construct stochastic matrices and probability vectors.
- 2. Model and solve real-world problems using Markov chains (e.g. find a steady-state vector for a Markov chain)
- 3. Determine whether a stochastic matrix is regular.

- A small town has two libraries, A and B.
- After 1 month, among the books checked out of A,
  - $\triangleright$  80% returned to A
  - ightharpoonup 20% returned to B
- After 1 month, among the books checked out of B,
  - ▶ 30% returned to *A*
  - ightharpoonup 70% returned to B

If both libraries have 1000 books today, how many books does each library have after 1 month? After one year? After n months? A place to simulate this is http://setosa.io/markov/index.html



# Example 1 Continued

The books are equally divided by between the two branches, denoted by  $\vec{x}_0 = \begin{bmatrix} .5 \\ .5 \end{bmatrix}$ . What is the distribution after 1 month, call it  $\vec{x}_1$ ? After two months?

After k months, the distribution is  $\vec{x}_k$ , which is what in terms of  $\vec{x}_0$ ?

## Markov Chains

#### A few definitions:

- A probability vector is a vector,  $\vec{x}$ , with non-negative elements that sum to 1.
- A stochastic matrix is a square matrix, P, whose columns are probability vectors.
- A **Markov chain** is a sequence of probability vectors  $\vec{x}_k$ , and a stochastic matrix P, such that:

$$\vec{x}_{k+1} = P\vec{x}_k, \quad k = 0, 1, 2, \dots$$

• A steady-state vector for P is a vector  $\vec{q}$  such that  $P\vec{q} = \vec{q}$ .

Determine a steady-state vector for the stochastic matrix

$$\begin{pmatrix} .8 & .3 \\ .2 & .7 \end{pmatrix}$$

## Convergence

We often want to know what happens to a process,

$$\vec{x}_{k+1} = P\vec{x}_k, \quad k = 0, 1, 2, \dots$$

as  $k \to \infty$ .

**Definition**: a stochastic matrix P is **regular** if there is some k such that  $P^k$  only contains strictly positive entries.

#### Theorem

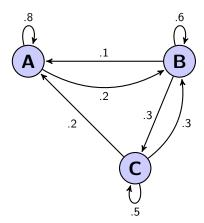
If P is a regular stochastic matrix, then P has a unique steady-state vector  $\vec{q}$ , and  $\vec{x}_{k+1} = P\vec{x}_k$  converges to  $\vec{q}$  as  $k \to \infty$ .

A car rental company has 3 rental locations, A, B, and C. Cars can be returned at any location. The table below gives the pattern of rental and returns for a given week.

		rented from		
		Α	В	С
returned to	Α	.8	.1	.2
	В	.2	.6	.3
	C	.0	.3	.5
	C	.0	.3	

There are 10 cars at each location today.

- a) Construct a stochastic matrix, P, for this problem.
- b) What happens to the distribution of cars after a long time? You may assume that P is regular.



$$P = \begin{bmatrix} .8 & .1 & .2 \\ .2 & .6 & .3 \\ .0 & .3 & .5 \end{bmatrix}$$

# Section 5.1 : Eigenvectors and Eigenvalues

Chapter 5 : Eigenvalues and Eigenvectors

Math 1554 Linear Algebra

## Topics and Objectives

#### **Topics**

We will cover these topics in this section.

- 1. Eigenvectors, eigenvalues, eigenspaces
- 2. Eigenvalue theorems

#### **Objectives**

For the topics covered in this section, students are expected to be able to do the following.

- 1. Verify that a given vector is an eigenvector of a matrix.
- 2. Verify that a scalar is an eigenvalue of a matrix.
- 3. Construct an eigenspace for a matrix.
- 4. Apply theorems related to eigenvalues (for example, to characterize the invertibility of a matrix).

## Eigenvectors and Eigenvalues

If  $A \in \mathbb{R}^{n \times n}$ , and there is a  $\vec{v} \neq \vec{0}$  in  $\mathbb{R}^n$ , and

$$A\vec{v} = \lambda \vec{v}$$

then  $\vec{v}$  is an **eigenvector** for A, and  $\lambda \in \mathbb{C}$  is the corresponding eigenvalue.

#### Note that

- We will only consider square matrices.
- If  $\lambda \in \mathbb{R}$ , then
  - when  $\lambda > 0$ ,  $A\vec{v}$  and  $\vec{v}$  point in the same direction
  - when  $\lambda < 0$ ,  $A\vec{v}$  and  $\vec{v}$  point in opposite directions
- Even when all entries of A and  $\vec{v}$  are real,  $\lambda$  can be complex (a rotation of the plane has no **real** eigenvalues.)
- We explore complex eigenvalues in Section 5.5.

Which of the following are eigenvectors of  $A = \begin{pmatrix} 1 & 1 \\ 1 & 1 \end{pmatrix}$ ? What are the corresponding eigenvalues?

a) 
$$\vec{v}_1 = \begin{pmatrix} 1 \\ 1 \end{pmatrix}$$

$$b) \ \vec{v_2} = \begin{pmatrix} 1 \\ -1 \end{pmatrix}$$

c) 
$$\vec{v}_3 = \begin{pmatrix} 0 \\ 0 \end{pmatrix}$$

Confirm that 
$$\lambda=3$$
 is an eigenvalue of  $A=\begin{pmatrix}2&-4\\-1&-1\end{pmatrix}$ .

## Eigenspace

#### Definition

Suppose  $A \in \mathbb{R}^{n \times n}$ . The eigenvectors for a given  $\lambda$  span a subspace of  $\mathbb{R}^n$  called the  $\lambda$ -eigenspace of A.

**Note:** the  $\lambda$ -eigenspace for matrix A is  $Nul(A - \lambda I)$ .

#### Example 3

Construct a basis for the eigenspaces for the matrix whose eigenvalues are given, and sketch the eigenvectors.

$$\begin{pmatrix} 5 & -6 \\ 3 & -4 \end{pmatrix}, \quad \lambda = -1, 2$$

#### **Theorems**

Proofs for the most these theorems are in Section 5.1. If time permits, we will explain or prove all/most of these theorems in lecture.

- 1. The diagonal elements of a triangular matrix are its eigenvalues.
- 2. A invertible  $\Leftrightarrow 0$  is not an eigenvalue of A.
- 3. Stochastic matrices have an eigenvalue equal to 1.
- 4. If  $\vec{v}_1, \vec{v}_2, \ldots, \vec{v}_k$  are eigenvectors that correspond to distinct eigenvalues, then  $\vec{v}_1, \vec{v}_2, \ldots, \vec{v}_k$  are linearly independent.

# Warning!

We can't determine the eigenvalues of a matrix from its reduced form.

Row reductions change the eigenvalues of a matrix.

**Example**: suppose  $A=\begin{bmatrix}1&1\\1&1\end{bmatrix}$ . The eigenvalues are  $\lambda=2,0$ , because

$$A \begin{bmatrix} 1 \\ 1 \end{bmatrix} = \begin{bmatrix} 1 & 1 \\ 1 & 1 \end{bmatrix} \begin{bmatrix} 1 \\ 1 \end{bmatrix} =$$

$$A \begin{bmatrix} 1 \\ -1 \end{bmatrix} = \begin{bmatrix} 1 & 1 \\ 1 & 1 \end{bmatrix} \begin{bmatrix} 1 \\ -1 \end{bmatrix} =$$

- But the reduced echelon form of A is:
- The reduced echelon form is triangular, and its eigenvalues are:

# Section 5.2: The Characteristic Equation

Chapter 5 : Eigenvalues and Eigenvectors

Math 1554 Linear Algebra

# Topics and Objectives

#### **Topics**

We will cover these topics in this section.

- 1. The characteristic polynomial of a matrix
- 2. Algebraic and geometric multiplicity of eigenvalues
- 3. Similar matrices

#### **Objectives**

For the topics covered in this section, students are expected to be able to do the following.

- 1. Construct the characteristic polynomial of a matrix and use it to identify eigenvalues and their multiplicities.
- 2. Characterize the long-term behaviour of dynamical systems using eigenvalue decompositions.

# The Characteristic Polynomial

#### Recall:

 $\lambda$  is an eigenvalue of  $A \Leftrightarrow (A - \lambda I)$  is not \_\_\_\_\_

Therefore, to calculate the eigenvalues of A, we can solve

$$\det(A - \lambda I) =$$

The quantity  $det(A - \lambda I)$  is the **characteristic polynomial** of A.

The quantity  $\det(A - \lambda I) = 0$  is the characteristic equation of A.

The roots of the characteristic polynomial are the  $\_\_\_$  of A.

The characteristic polynomial of  $A=\begin{pmatrix} 5 & 2 \\ 2 & 1 \end{pmatrix}$  is:

So the eigenvalues of  $\boldsymbol{A}$  are:

### Characteristic Polynomial of $2 \times 2$ Matrices

Express the characteristic equation of

$$M = \begin{pmatrix} a & b \\ c & d \end{pmatrix}$$

in terms of its determinant. What is the equation when  ${\cal M}$  is singular?

# Algebraic Multiplicity

#### Definition

The **algebraic multiplicity** of an eigenvalue is its multiplicity as a root of the characteristic polynomial.

#### Example

Compute the algebraic multiplicities of the eigenvalues for the matrix

$$\begin{pmatrix}
1 & 0 & 0 & 0 \\
0 & 0 & 0 & 0 \\
0 & 0 & -1 & 0 \\
0 & 0 & 0 & 0
\end{pmatrix}$$

## Geometric Multiplicity

#### Definition

The **geometric multiplicity** of an eigenvalue  $\lambda$  is the dimension of  $\mathrm{Null}(A-\lambda I).$ 

- 1. Geometric multiplicity is always at least 1. It can be smaller than algebraic multiplicity.
- 2. Here is the basic example:

$$\begin{pmatrix} 0 & 1 \\ 0 & 0 \end{pmatrix}$$

 $\lambda=0$  is the only eigenvalue. Its algebraic multiplicity is 2, but the geometric multiplicity is 1.

Give an example of a  $4\times 4$  matrix with  $\lambda=0$  the only eigenvalue, but the geometric multiplicity of  $\lambda=0$  is one.

## Recall: Long-Term Behavior of Markov Chains

#### Recall:

We often want to know what happens to a Markov Chain

$$\vec{x}_{k+1} = P\vec{x}_k, \quad k = 0, 1, 2, \dots$$

as  $k \to \infty$ .

If P is regular, then there is a \_\_\_\_\_\_

#### Now lets ask:

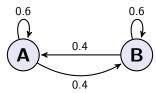
- If we don't know whether P is regular, what else might we do to describe the long-term behavior of the system?
- What can eigenvalues tell us about the behavior of these systems?

### Example: Eigenvalues and Markov Chains

Consider the Markov Chain:

$$\vec{x}_{k+1} = P\vec{x}_k = \begin{pmatrix} 0.6 & 0.4 \\ 0.4 & 0.6 \end{pmatrix} \vec{x}_k, \quad k = 0, 1, 2, 3, \dots, \quad \vec{x}_0 = \begin{pmatrix} 1 \\ 0 \end{pmatrix}$$

This system can be represented schematically with two nodes, A and B:



**Goal**: use eigenvalues to describe the long-term behavior of our system.

What are the eigenvalues of P?

What are the corresponding eigenvectors of P?

Use the eigenvalues and eigenvectors of P to analyze the long-term behaviour of the system. In other words, determine what  $\vec{x}_k$  tends to as  $k\to\infty.$ 

#### Similar Matrices

#### Definition

Two  $n \times n$  matrices A and B are **similar** if there is a matrix P so that  $A = PBP^{-1}$ .

#### Theorem

If A and B similar, then they have the same characteristic polynomial.

If time permits, we will explain or prove this theorem in lecture. Note:

- Our textbook introduces similar matrices in Section 5.2, but doesn't have exercises on this concept until 5.3.
- Two matrices, A and B, do not need to be similar to have the same eigenvalues. For example,

$$\begin{pmatrix} 0 & 1 \\ 0 & 0 \end{pmatrix} \quad \text{and} \quad \begin{pmatrix} 0 & 0 \\ 0 & 0 \end{pmatrix}$$

# Additional Examples (if time permits)

- 1. True or false.
  - a) If A is similar to the identity matrix, then A is equal to the identity matrix.
  - A row replacement operation on a matrix does not change its eigenvalues.
- 2. For what values of k does the matrix have one real eigenvalue with algebraic multiplicity 2?

$$\begin{pmatrix} -3 & k \\ 2 & -6 \end{pmatrix}$$